HanleyLED

SUPERIOR 60 W, 24 VDC POWER SUPPLY



Specifications

Efficiency.....≥ 86%

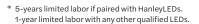
Power factor.....≥ 0.90


Power input......0.8 A max.

Output power......60 W

Safety

EMC......FCC part 15 class B EN55015

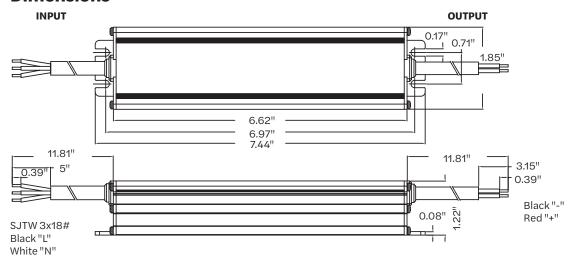




Environmental



Dimensions





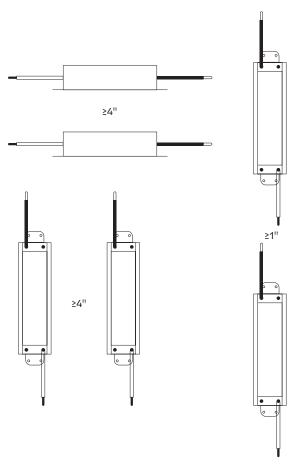
Green "E"

HanleyLED

SUPERIOR 60 W, 24 VDC POWER SUPPLY



Spacing Between Power Supplies



- Ensure that the ground wire is properly grounded and ensure it does not come into contact with the neutral wire.
- Ensure the power supply position has sufficient airflow.
- Operating temperature must be between -40° C to +60° C.
- Do not overload the power supply with multiple appliances.
- Power supply operates at high temperature. To avoid injury, do not touch while in use.
- Do not install with power connected or during an electrical disturbance.
- Do not attempt to install by yourself.
 Please contact the supplier with any questions.
- Please read and follow the instructions carefully before installing. Ensure all contact points are in good working order.
- Please pay attention to the environment, and check for any unsafe conditions.

UL 48 Standard requires spacing between LED power supplies shall be at least 1 inch from end to end and 4 inches from side to side. This is to ensure adequate heat dissipation. Greater spacing may be required when heat ventilation in the sign or power supply enclosure is not adequate.

Recommended drivers per enclosure:

60 W = 2 max

100 W = 1 max

96 W = 1 max

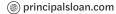
120 W = 1 max

150 W = 1 max

180 W = 1 max

192 W = 1 max

240 W = 1 max



325.227.4577

3490 Venture Dr., San Angelo, TX 76905

